

# Cambridge International AS & A Level

PHYSICAL EDUCATION 9396/11

Paper 1 October/November 2022

2 hours 30 minutes

You must answer on the enclosed answer booklet.

You will need: Answer booklet (enclosed)

#### **INSTRUCTIONS**

- Answer all questions.
- Follow the instructions on the front cover of the answer booklet. If you need additional answer paper, ask the invigilator for a continuation booklet.
- You may use a calculator.
- You should show all your working and use appropriate units.

#### **INFORMATION**

- The total mark for this paper is 90.
- The number of marks for each question or part question is shown in brackets [ ].

\*8154520278\*

This document has 8 pages. Any blank pages are indicated.

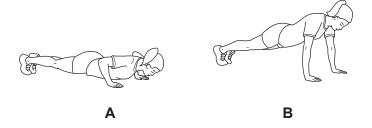
DC (DE) 318476 © UCLES 2022

[Turn over

# Answer all questions.

# Section A: Applied anatomy and physiology

- 1 (a) (i) State the type of synovial joint found at the radioulnar joint. [1]
  - (ii) Identify the muscles that work antagonistically to cause movement at this joint. [2]
  - **(b)** The diagrams show the sequence of movements during a performance of a press-up.




- (i) Identify the type of muscle contraction in the triceps brachii during each of the following phases:
  - the upward phase from A to B
  - the stationary phase at B.

[2]

(ii) Describe each type of muscle contraction identified in (b)(i). [2]

(c) The diagrams show part of a fitness exercise.



Identify the items 1–3 in the table to describe a movement analysis of the shoulder joints and the hip joints of the performer from position **A** to position **B**. Your analysis should include the type of movement occurring and the main agonist.

	type of movement occurring	main agonist
shoulder joints from A to B	1	2
hip joints from <b>A</b> to <b>B</b>		3

[3]

- (d) Describe the route taken by blood as it moves from the vena cava, through the chambers and valves of the heart, to the lungs. [4]
- (e) Suggest why the cardiac output of two performers can be the same when they are resting but can be different during maximal exercise. [4]
- (f) Explain how an increase in venous return causes an increase in stroke volume during exercise.
  [4]
- (g) Explain how oxygen is transported by the blood into a muscle cell. [3]
- (h) During exercise chemoreceptors detect increases in blood acidity and proprioceptors detect movement in muscles.

Explain how other neural and chemical factors control the ventilation of a performer during exercise. [5]

[Total: 30]

# Section B: Acquiring, developing and performing movement skills

2 (a) (i) Skilful performances are learned, efficient and fluent.

Identify **three** other characteristics of skilful performances. [3]

(ii) The skill of a goalkeeper saving a shot in a team game can be classified using various continua.

Justify a classification of this skill using each of the following continua:

- open or closed
- discrete or serial or continuous
- simple or complex.

[3]

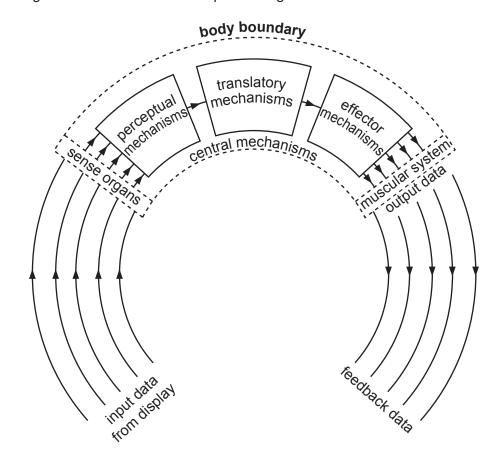
- (b) Explain how motor skill development is affected by early childhood experiences and environmental exposure. [3]
- (c) Outline the principles of the cognitive theory of learning.

[3]

(d) Explain why closed-loop control of motor programmes is **not** applicable to all skills. [3]

© UCLES 2022 9396/11/O/N/22

(e) The diagram shows an information-processing model.



The diagram shows a process of five arrows entering the perceptual mechanisms and only one arrow leaving.

- (i) State the name given to this process. Explain why it is necessary. [3]
- (ii) Suggest factors that help a performer with this process. [3]
- (f) Explain, using a practical example, how the psychological refractory period can affect reaction time when performing a movement skill. [3]
- (g) Suggest strategies that a coach could use to help a performer progress from the associative phase of learning to the autonomous phase of learning. [3]
- **(h)** One theory linked to arousal is drive-reduction theory.

Explain this theory. [3]

[Total: 30]

# Section C: Contemporary studies in physical education and sport

- **3 (a)** Many people are introduced to a range of sporting activities through physical education programmes in schools.
  - (i) Sport is competitive.

Identify other characteristics of sport.

[3]

- (ii) Describe how the concept of physical education differs from the concept of physical recreation. [3]
- **(b)** Describe the benefits for a country of achieving Olympic success.

[4]

(c) Describe the provision required by a performer to achieve excellence in sport.

[5]

- (d) Describe what is meant by gamesmanship. Suggest **two** examples of how gamesmanship may be used by performers to gain an advantage. [3]
- (e) Describe the characteristics of private-sector provision of leisure facilities.

[3]

- (f) Outline possible barriers faced by school-age children that may reduce their participation in physical activity. [5]
- (g) Suggest why some elite performers may take prohibited performance-enhancing drugs. [4]

[Total: 30]

© UCLES 2022 9396/11/O/N/22

# **BLANK PAGE**

# **BLANK PAGE**

Permission to reproduce items where third-party owned material protected by copyright is included has been sought and cleared where possible. Every reasonable effort has been made by the publisher (UCLES) to trace copyright holders, but if any items requiring clearance have unwittingly been included, the publisher will be pleased to make amends at the earliest possible opportunity.

To avoid the issue of disclosure of answer-related information to candidates, all copyright acknowledgements are reproduced online in the Cambridge Assessment International Education Copyright Acknowledgements Booklet. This is produced for each series of examinations and is freely available to download at www.cambridgeinternational.org after the live examination series.

Cambridge Assessment International Education is part of Cambridge Assessment. Cambridge Assessment is the brand name of the University of Cambridge Local Examinations Syndicate (UCLES), which is a department of the University of Cambridge.

© UCLES 2022 9396/11/O/N/22